Chapter 1

.

-

.

.

.

Introduction

CONTENTS

		Page
1.0	INTRODUCTION	1
1.1	What are Polymers ?	1
1.2	Polymerization	2
	1.2.1 Polymerization in Homogeneous medium	3
	1.2.1 (i) Bulk Polymerization	3
	(II) Solution Polymerization	3
	1.2.2 Polymerization in Heterogeneous medium	4
	(i) Gas phase Polymerization	4
	(ii) Precipitation Polymerization	4
	(iii) Suspension Polymerization	4.
	(iv) Emulsion Polymerization	5
	1.2.3 Solid Phase Polymerization	5
1.3	Emulsion	6
	1.3.1 Emulsion Polymerization	7
	1.3.2 Miniemulsion Polymerization	9
	1.3.3 Microemulsion Polymerization	10
	(i) Microemulsion	10
	(ii) Polymerization in Microemulsion	13
1.4	Review of the work carried out in microemulsion	16
	polymerization	
1.5	Proposed work	21
	References	37

1.0 INTRODUCTION

'Dear Colleagues, leave the concept of large molecules well alone....there can be no such thing as a macromolecule'. It is said¹ that this advice was given to Herman Staudinger just 70 years ago after he delivered a major lecture devoted to his evidence in favour of the macromolecular concept. Today it seems almost impossible that this violent opposition to the idea of the existence of polymer molecules could have existed in relatively recent times. Now polymers have become a part of modern life. Being essential to clothing, shelter, transportation and communications as well as to the conveniences of modern living, they are truly indispensable to mankind.

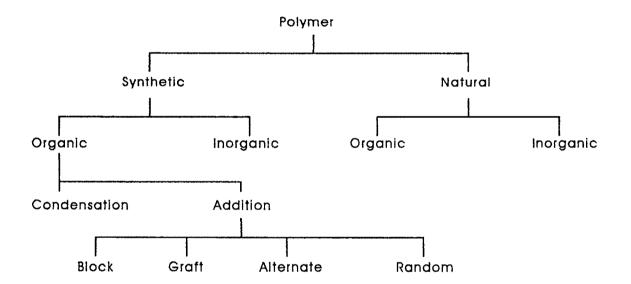
In 1909, the first ever commercial polymer `Bakelite' that could be moulded into hard infusible articles was prepared. In 1912, Jacques Brandenbarger introduced `cellophane' and since then scientific study and research in polymers have been ever growing.

1.1 What are Polymers?

According to IUPAC definition `a polymer is a substance composed of molecules characterized by repeatation of one or more species of atoms or groups of atoms (constitutional units) linked to each other in amounts sufficient to provide a set of properties that do not vary markedly with addition or removal of one or a few of the constitutional units'. More simply a polymer is a long molecule built up by the repeatation of simple chemical units held together by primary covalent bonds along the molecules.

When the repeating units in a polymer are of one type, they are termed as homopolymers while if the repeating units are of two or more different types, they are termed as copolymers.

Polymers may be classified according to their origin, nature of polymeric backbone, mechanism of synthesis or according to the arrangement of monomeric units in them.



1.2 Polymerization

1

The process of synthesis of polymers is termed as polymerization. According to Carothers² 'Polymerization is intermolecular combinations that is functionally capable of proceeding indefinitely'.

Polymerization processes can be divided into three subclasses based on the medium of polymerization :

- (a) Polymerization in homogeneous medium
- (b) Polymerization in heterogeneous medium and
- (c) Polymerization in solid phase
- 1.2.1 Polymerization in Homogeneous medium

This can be carried out as bulk or solution polymerization.

- (I) Bulk Polymerization : In this, monomer is initiated without using any solvent. This is practiced where the reactions are mildly exothermic and most of the reactions occur when the viscosity is low enough for ready mixing. The rate of reaction usually was found to be constant initially and then rises sharply. The increase in rate has been attributed to autocatalytic explosive or gel stage³ of the reaction. The molecular weight is independent of the monomer concentration.
- (ii) Solution Polymerization : In this, the polymerization is carried out in the presence of solvents. It is advantageous from the standpoint of heat removal and control. Like bulk polymerization it shows a definite period of induction, followed by linear rate of reaction in the initial stage but later the rate increases to a limiting value⁴. The degree of polymerization is related to the solvent[S]/monomer[M] molar ratio by the equation

$$P^{-1} = P_o^{-1} + K [S]/[M]$$

where P and P_o are the degrees of polymerization with and without solvent and K is a constant⁵.

1.2.2 Polymerization in Heterogeneous medium

This can be carried out as gas phase, precipitation, suspension and emulsion polymerization.

- (i) Gas phase Polymerization : In this type, as the polymer molecules grow in size they will cease to be subject to the laws of the kinetic theory and instead constitute a new phase in the system⁶. As a result, reactions which are initially truly homogeneous soon pass over to heterogeneous ones. The result of this is that instead of the monomer molecules merely colliding with the growing polymer, they are first adsorbed from the vapour onto the polymer particles, subsequently the reactions take place within the particles.
- (II) Precipitation Polymerization : In this type, the polymer being synthesized is insoluble in the monomer or polymerization is performed in the presence of non-solvent for the polymer. The kinetics deviates from that of homogeneous bimolecular termination and is not effective as a result of trapping or occlusions of radicals in the unswollen, tightly coiled precipitating polymer⁷.
- (iii) Suspension Polymerization : In this type, polymerization is carried out in an aqueous medium by dispersing the monomer into fine droplets of 0.01 - 0.5 cm diameter using surface active reagents. The polymer formed also remains as a dispersed phase. In this type initiator is dissolved in the monomer phase and kinetics of polymerization resembles more to bulk polymerization process.

(iv) Emulsion Polymerization : The polymerization is carried out in an aqueous medium by dispersing the monomer to droplets using surface-active agent, the concentration of which is above critical micellar concentration. The polymerization nucleation takes place in monomer swollen micelles. The initiator is located in the aqueous phase and the monomer-polymer particles are of the order of 10² nm in diameter. The kinetics of emulsion polymerization differs significantly from that of bulk polymerization.

Further details are discussed in 1.3.1

1.2.3 Solid Phase Polymerization

The term includes all types of polymerizations in the solid state such as crystalline and glassy states of pure monomers with other compounds^{8,9}. The development of solid state polymerization was largely due to the high energy radiation which helped to carry out the reactions at lower temperatures at which monomers exist in the solid state, and led to the production of new types of polymers. Solid state reactions are followed by non-destructive techniques such as optical and electron microscopy, electron spin resonance, DTA, X-ray diffraction, IR and Raman spectroscopy and high resolution NMR spectroscopy to get experimental data on molecular structure, molecular packing and molecular vibrations in monomer crystals as well as on the configuration and conformation of the resulting polymers.

1.3 Emulsion

As we have carried out polymerization in microemulsion medium which is a further extension of emulsion system the necessary details of emulsion and emulsion polymerization are discussed here.

A liquid phase dispersed as fine droplets in another immiscible liquid phase is known as emulsion. Emulsions are of two types : oil dispersed in water (o/w) and water dispersed in oil (w/o). For stabilization of emulsions either very small droplets with a charge on the drops is needed or a third `stabilizing agent' that would prevent coalescence of the droplets coming in contact is needed. The stabilizing agent forms an oriented interfacial film at the liquid-liquid interface. This oriented film performs two functions:

- (i) It reduces the interfacial tension between the liquids and
- (ii) It decreases the rate of coalescence of the liquid particles by forming mechanical, steric and/or electrical barriers between them¹⁰.

Based on the size of the dispersed particles, three different types of emulsions have been distinguished. They are :

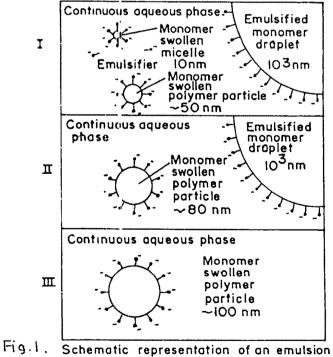
- (i) Macroemulsions which are opaque with particles >400 nm; generally in μm size.
- (ii) Miniemulsions, transparent or transluscent dispersions with particles between
 100 400 nm and
- (iii) Microemulsions, transparent dispersions with particles < 100 nm in size,
 ideally between 10 40 nm.

All these types of emulsions are being used as polymerizing media.

1.3.1 Emulsion Polymerization

Emulsion polymerization is a reaction technique which is used to produce polymer colloids from monomer, via free radical reactions. In the initial stage of the reaction three types of particles are observed in the reaction medium¹¹:

- (I) emulsified monomer droplets of size $10^3 10^4$ nm range,
- (ii) soap micelles containing solubilized monomer of size ~10 nm and
- (iii) growing emulsifier stabilized polymer particles swollen with monomer and having 50 100 nm size.



polymerization system.

•

The initiator is usually present in the continuous phase. Polymer latex particles are generated by two simultaneous processes. One is the entry of the free radicals from the external medium into the micelles (micellar nucleation)¹². The other involves the polymer formation in the continuous phase of soluble oligomeric radicals (homogeneous nucleations)¹³.

Three distinct intervals are observed in emulsion polymerization (Figure 1)¹⁴⁻¹⁶. Interval I corresponds to the initial period of polymerization where the particles are nucleated. As the particles grow, they are stabilized by absorbing surfactant from surrounding micelles. By the end of interval I, the micelles have either been nucleated to form new polymer particles or depleted to stabilize those particles. Most of the polymerization occurs in interval II where the nucleated polymer particles continue to grow due to diffusion of monomer molecules from the monomer droplets through the continuous medium and into the particles. Finally, at interval III all of the monomer in the monomer droplets is consumed and only the monomer in the still-swollen particles remains to be polymerized.

In emulsion polymerization both the polymerization rate, Rp and the number average degree of polymerization, DP are proportional to the number of polymer particles N, according to :

 $Rp = K_{p} N \overline{n} [M]_{p} / N_{A}$ $DP = 2 K_{p} N \overline{n} [M]_{p} / R,$

where K_p is the propagation rate constant, \overline{n} is the average number of radicals/particles, R_i the rate of radical generation, $[M]_p$ the monomer

concentration in the particles and N_A the Avogadro number. Thus an increase in N leads to a simultaneous increase in R_p and DP.

Emulsion polymerization is carried out in batch, semicontinuous and continuous reactors. The type of reactor system and the way it is operated can have significant effects on the polymerization kinetics and the characteristics of the latex produced.

Particle size distribution (PSD) is expected to be narrow for a batch reactor products as all the particles have the same age. In a semicontinuous system if the nucleation period is short, the PSD can be narrow. If however, nucleation period is expanded, broad PSD's are produced.

Higher molecular weight can be obtained if semi continuous reactor is operated in monomer starved mode. The high viscosity within monomer starved particles reduces the rate of termination and higher molecular weights are resulted.

1.3.2 Miniemulsion Polymerization

If polymerization is carried out in the emulsions with smaller droplet sizes (100 - 400 nm) it is termed as miniemulsion polymerization. This was studied by Ugelstad et al¹⁷ who pioneered the research in monomer droplet nucleation, and showed experimentally that by dispersing the monomer into submicron size stable monomer droplets the area available for radical capture was increased drastically and monomer droplet became the main locus for particle formation.

Chamberlain et al¹⁸, Choi et al¹⁹ and Delgado et al²⁰ studied miniemulsion polymerization using water soluble initiator and showed that radicals entry to miniemulsion droplets and the subsequent particle formation was a process of low efficiency and that only a fraction of the original number of droplets gets initiated.

Chamberlain et al¹⁸ studied polymerization of styrene in miniemulsion droplets and found that polymerization rate is higher for a system designed to give smaller droplet size than one with larger one. It was found that for the system with smaller droplet, particle size distribution is less than one with larger particle size. The latex produced from former was reasonably monodisperse. Similar observations were made by Hansen and Ugelstad²¹ that droplet initiation leads to more monodisperse latexes if a water soluble initiator is used for initiation.

1.3.3 Microemulsion Polymerization

As the present work is in microemulsion polymerization all relevant aspects of it have been discussed here.

(i) Microemulsion

The term 'microemulsion' was introduced by Schulman^{22,24} in 1959. It has been defined as 'a thermodynamically stable, isotropic clear dispersion of two immiscible liquids, consisting of microdomains of one or both liquids stabilized by an interfacial film of surface active molecules²³.

The formation of microemulsion has been attributed to the development of very small or even negative interfacial tension²⁴⁻²⁶ which results due to the free energy decrease associated with the entropy of dispersion far outweighing the increase in interfacial energy accompanying the creation of interfacial area. Thus the free energy change due to mixing, ΔG_m , is negative resulting in spontaneous formation of microemulsion²⁷.

Role of short chain alcohols is well known in microemulsions: It helps to

- fluidize the interface
- decrease interfacial viscosity
- destroy the lamellar liquid crystalline structures,
- provide additional interfacial area
- reduce electrical repulsion between droplets by decreasing surface charge density.
- induce appropriate curvature changes.

On polymerization of microemulsions containing short chain alcohols, phase separation occurs. This instability can be attributed to the complex effect of entropic increase of free energy as a result of conformational limitations and the limited solubilities of polymers in cosurfactant. Hence, recently number of workers²⁸⁻³⁰ have reported microemulsions without cosurfactants.

Contrary to emulsions which are w/o or o/w type, microemulsions can adopt a large variety of structural organizations. Figure 2 gives an illustration of the most common structures encountered in microemulsions.

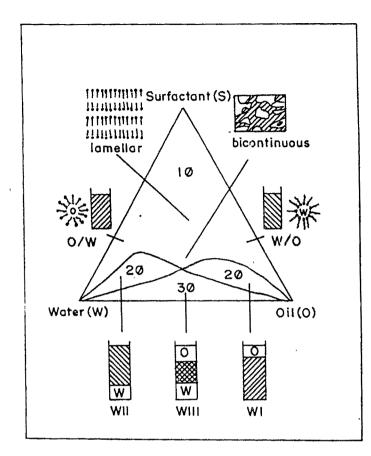


Fig. 2 : Illustration of some phase equilibria encountered in multicomponent systems

In the water and oil rich regions of the monophase domain (over a macroscopic scale) of the phase diagram, microemulsions consist of uniform and spherical droplets surrounded by a surfactant layer and dispersed in a continuous medium. The particle size is 10-40 nm, which explains the optical transparency of these systems. In the intermediate regions, the structure is no more globular (droplets) and the surfactant film has a spontaneous curvature close to zero. It is commonly

described as disordered bicontinuous in which aqueous and only domains are interconnected over macroscopic distances or locally lamellar.

Microemulsions form numerous equilibria. The well known Winsor phase equilibria are illustrated in figure 2. In Winsor I (W-I) systems, an oil/water microemulsion is in equilibrium with excess oil. While W-II systems consists of a microemulsion (surfactant dissolved in the oil) in equilibrium with excess water. In W-III systems, a middle phase microemulsion coexists with both oil and water excess phases. W-I and W-II microemulsions are of globular form while the W-III middle phase is bicontinuous³¹.

(ii) Polymerization in Microemulsion

As a consequence of the extensive studies performed on microemulsion systems after 1974 oil crisis, in early eighties, a new interest developed for the polymerization in microemulsions. A primary goal of the investigators was to produce thermodynamically stable latex in the nanosize range (<50 nm) which are not attainable with the classical emulsion polymerization process.

Microemulsion polymerization of monomers may be achieved by incorporating a monomer in any of the water or oil phases of the system. Replacing dispersed phase by a monomer in a o/w microemulsion spherical latex particles of optimum diameter are produced. However, solid material may be produced if the continuous phase is polymerized entrapping the dispersed phase in its matrix.

Mechanism of Polymerization : Various studies³²⁻³⁵ have shown that the diameter of the final latex particles during microemulsion polymerization ranges between 25

to 50 nm, which is much larger than that of the initial micelles 5 - 10 nm. These results indicate that nucleated particles grow by addition of monomer from other micelles, either by coalescence with neighbouring micelles or by diffusion of monomer through the continuous phase. Both mechanisms can be operative when droplet is mainly of steric origin³⁶. Monomer diffusion from inactive micelles towards active particles should be the dominant process in aqueous microemulsions which are electrostatically stabilized.

In microemulsion polymerization each final microlatex particle contains a very low number of polymer chains of high molecular weight. The determination of the number of polymer molecules/particles, N_p is made from the final latex particle size and the polymer weight. The unusual finding of $N_p=1$, which does not follow the Smith-Ewart theory, and number of polymer particle increasing steadily led Candau et al³⁷ to suggest that microemulsion polymerization kinetics are characterized by a continuous particle nucleation.

Two main factors control particle nucleation in general :

- (i) the ratio of monomer mass over surfactant mass and
- (ii) the overall rate of radical capture (entry rate) over particle number R_c/N .

Kinetics of o/w microemulsion polymerization : Kuo et al³³ and Guo et al^{34,38,39} studied the variations of the rate of polymerization, Rp and the degree of polymerization DP as a function of initiator concentration and light intensity on styrene/SDS + 1-pentanol/water microemulsions.

In conventional emulsion polymerization (initiator is in the aqueous phase) R_p and DP_n follow scaling laws of initiator concentration accordingly⁴⁰⁻⁴².

$$Rp \propto [I]^{X}$$
$$DP \propto [I]^{-Y}$$

Emulsion polymerization of styrene gave x = 0.4 and y = 0.6 values for the above exponent. In miniemulsion polymerization of styrene the same value of x (x = 0.4) was obtained when a water soluble initiator was used. But smaller value x = 0.2was observed when the oil soluble initiator was used¹⁹.

A more complex behaviour was observed for the polymerization of styrene in microemulsions. It was observed that the values depend on the type of initiator used and on whether the initiation is thermal or photochemical^{33,34}. The polymerization rate conversion curves show only two intervals with no constant rate interval in microemulsions. Interval I is attributed to the nucleation stage; it increased to a maximum which marked the onset of interval III, which is attributed to termination stage.

A lower rate of polymerization was observed for $acrylates^{29,30,43}$ in microemulsions than in conventional emulsions. This type of results are expected for solution polymerization while the opposite trend should be obtained in microemulsion due to large number of micelles present in the medium (Rp \propto N). Most of the kinetic studies on o/w microemulsion polymerization are very recent and are still under extensive investigations by various groups. It is expected that considerable progress with regard to the mechanism will be brought about in the near future and will provide better insight in the understanding of these complex systems.

Work carried out in this area of microemulsion polymerization is discussed in brief here. A part of the work is referred earlier while explaining microemulsion

polymerization, whereas, selected references are discussed in text and others are listed in the Table 1.1 for easy referencing.

1.4 Review of work done in microemulsion polymerization

From the literature survey it is seen that work has been carried out for the microemulsion polymerization using thermal, photochemical and high energy radiation initiation in the dispersed medium and in the continuous medium of oil/water, water/oil microemulsion and in bicontinuous microemulsion. The monomers studied were mainly styrene, acrylates, acrylamides and vinyl acetate.

Styrene

Extensive studies have been carried out on microemulsion polymerization of styrene since 1981 when Atik and Thomas⁴⁴ first reported o/w microemulsion polymerization using AIBN as initiator. Monodisperse spherical latex particles having diameter in the range of 350 \pm 30 A° were produced. They also reported that when photopolymerization is carried out using Cs radiation source the latex particle size went down to 200 \pm 20 A° ⁴⁴. Tang et al⁴⁵ reported styrene polymerization at 50 °C which took very long period (8 days) and showed bimodal distribution of molecular weights. Johnson and Gulari⁴⁶ found a good correlation between the latex particle size and droplet size when oil soluble initiator AIBN was Rabagliati et al⁴⁷ studied the polymerization using anionic - non-ionic used. surfactant mixture and AIBN and KPS as initiator and found inverse dependence of Qutubuddin et al48 have shown that the DP on initiator concentration. polymerization of styrene in W-I, W-II or W-III systems can lead to novel porous solid materials with interesting morphology and thermal properties. Guo et

al^{34,38,39} carried out a detailed study on the polymerization of styrene microemulsions prepared from water/SDS and 1-pentanol as cosurfactant, using KPS and AIBN Initiators at 70°C. A kinetic investigation of polymerization was carried out to determine the polymerization rate, latex particle size and molecular weight and its distribution. A mathematical model was developed to simulate the polymerization kinetics of styrene.

Graetzel et al⁴⁹ studied photopolymerization of styrene microemulsion and found that Rp was similar to radical initiated emulsion polymerization. Kuo et al³³ have reported photochemical polymerization using dibenzyl ketone and UV light of 313 ± 10 nm. The particle size of produced latex was in the range of 30-60 nm and polydispersity was 1.6 - 2.2. It was found that Rp and DP depended on DBK initiator and light intensity.

$$Rp = [DBK]^{02} L^{02}$$
$$DP = [DBK]^{-04} L^{-02}$$

Holdcroft and Guillet⁵⁰ using pulsed UV lasers polymerized microemulsions of styrene.

Jaykrishnan and Shah⁴³ reported the polymerization of both styrene and MMA and observed lower rate of reaction, for both the monomers, than classical emulsion using the same surfactant. Feng and Ng⁵¹ studied styrene and MMA polymerization using Raman spectroscopy. AIBN and KPS initiators were used. KPS initiated systems resulted in higher initial rates though AIBN resulted with higher total conversions. They reported that polymerization rate for MMA is higher than that of styrene. Number of other workers⁵²⁻⁶⁷ carried out various studies on different aspects of polymerization of styrene in microemulsion.

Methyl methacrylate and other Acrylates

Thermal polymerization of methyl methacrylate and acrylate in microemulsion was originated in 1980 when Stoffer and Bone first reported it for MA and MMA^{68,69}. Since then extensive work is being carried out especially since 1990 onwards. The use of cosurfactant is being avoided by large number of workers^{29,30,70,71}.

In the pioneering work Stoffer and Bone^{68,69} studied the phase behaviour of SDS/pentanol/methyl methacrylate or methyl acrylate/water systems before and after polymerization. In the polymerization of the continuous phase of microemulsions phase separation occurs.

Gan et al^{70,73-76} have carried out extensive work on microemulsion polymerizations of MMA and other acrylate monomers, using various type of surfactants. On polymerizing a system of MMA/CTAB/water with KPS it was found⁷⁰ that turbid emulsions can be changed progressively to transport microemulsion by merely increasing surfactant concentration. Two rate intervals were observed for microemulsion and an additional rate interval was observed for emulsion polymerization. Microparticles obtained ranged from 16 to 30 nm and molecular weight of PMMA was observed to be 5.7 x 10⁶. Micro emulsion polymerization using STAC surfactant⁷⁶ resulted in transparent latex, stable for \sim 1 year and a constant rate of polymerization was observed with low initiator concentration. Bicontinuous microemulsion polymerization of MMA using DDAB resulted in microporous material with high surface area⁷⁸.

Bleger et al⁷¹ studied the particle nucleation in microemulsion polymerization of MMA using DTAB and DDAB. The reaction was reported to follow two stage

polymerization with nucleation mainly on the water phase irrespective of the type of initiator. Nucleation was reported to be continuous through out and occurs mainly in microemulsion droplets. Lusvardi et al⁷⁷ studied the phase behaviour and microstructure of polymerizable microemulsions of alkyl methacrylates using mixed surfactants DTAB/DDAB. Polymerization of tetrahydrofurfuryl methacrylate by Full et al⁷⁹ at 60°C using KPS with AOT resulted in particles with 25-34 nm and molecular weights of order 10⁷. Gupta and Eicke⁸⁰ carried out polymerization of cyclohexylmethacrylate monomer as an oil phase in water-in-oil microemulsion in the presence of AIBN initiator and allyl methacrylate cross linker. Characterization of latex was done by using SEM and showed that the products were porous in nature.

Schauber and Riess⁸¹ polymerized cyclohexyl methacrylate with tetramethylene dimethacrylate cross linker by photoinitiation to stable microlatexes containing 5-10% solid and particle size of 10-30 nm. Chieng et al⁸² studied polymerization of MMA and 2-HEMA using ethylene glycol dimethacrylate crosslinker and SDS as surfactant by photochemical initiation with dibenzyl ketone which resulted in microporous polymer.

Gan et al⁸³ replaced SDS by a polymerizable surfactant, sodium acrylamideoundecanoate in the polymerization of MMA and acrylic acid. It was found that the polymerization of MMA and acrylic acid (AA) in these microemulsions produced transparent solid polymers. Number of other workers^{72,84-95} has carried out polymerization in microemulsion using acrylate and methacrylate monomers.

Acrylamide

Leong and Candau⁹⁶ first reported microemulsion polymerization of acrylamide in 1982, to obtain inverse latex of $<500 \text{ A}^{\circ}$ in diameter by the photopolymerization of acrylamide microemulsion by dispersing a water-acrylamide mixture in toluene with AOT as surfactant. Since then extensive work was carried out and reported by Candau et al^{37,42,97,100-104}. CandaU et al¹⁰¹ carried out polymerization of acrylamide and sodium acrylate microemulsion in Isopar M. stabilized by a nonionic emulsifier blend of sesquioleate sorbitan (Arlacet 83; HLB 3.7) and polyoxyethylene sorbitol hexaoleate with 40 ethylene oxide units (HLB 10.2) to result in the appearance of turbidity and increase in the viscosity of the medium. A detailed study⁹⁷ on the kinetics of the acrylamide polymerization in microemulsion using AIBN and $K_2S_2O_8$ showed that clear and highly stable latexes were produced in the system. The recent studies of Carrer et al^{98,99} showed a detailed kinetic analysis of polymerization of acrylamide inverse microemulsions. In three different systems (i.e. toluene, heptane and benzene) the rate of polymerization R_p was found to be 1.06, 0.73 and 0.55 respectively⁹⁹. Number of other workers¹⁰⁵⁻¹¹⁹ have studied microemulsion polymerization of acrylamide studying its various aspects. Several patents have been listed to Candau et al¹²⁰⁻¹²² in inverse microemulsion polymerization.

Vinyl Acetate

Donescu et al^{123,124} reported polymerization of vinyl acetate in SDS-propanol microemulsion system and observed slower polymerization rate than for regular emulsions. Structure of polymers was studied using viscometry and conductometry. Anghel et al¹²⁵ studied phase behaviour of vinyl acetate-water

systems in the presence of various surfactant and cosurfactant mixtures during their polymerization. Donescu et al^{126,127} studied the kinetics with respect to the initiator ammonium persulphate to be first order using ethoxylated nonyl phenol/propanol surfactant system. The polymerization rate and molecular weight decreased with increasing SDS and propanol concentrations in polymerizing microemulsions of vinyl acetate/SDS-propanol/water and APS as initiator¹²⁸.

Aniline was polymerized in microemulsion to yield conducting polyaniline of 10-35nm diameter¹²⁹. Corpart et al¹³⁰ synthesized ampholytic copolymers of high molecular weight and charge density by free radical polymerization.

1.5 Proposed Work

Microemulsion polymerization is an upcoming technique having wide ramifications in future industrial quality product development. One of its applications will be in the field of surface coatings. It was proposed to study microemulsion polymerization, the properties of the polymers synthesized as it is dependent on the polymerization process and its relevance to surface coatings.

The proposed work is as follows :

- 1. Determination of the phase diagrams of MMA, MMA-BA (1:1 w/w) and BA using SDS as surfactant.
- Optimization of various reaction conditions for the copolymerization of MMA-BA (1:1 w/w) in microemulsion in batch process using SDS.

- Kinetic study of MMA, BA and MMA-BA (1:1 w/w) in emulsion and microemulsion medium with respect to temperature, KPS concentration and monomer concentration.
- Semicontinuous copolymerization of MMA-BA (1:1 w/w) using disodium diphenyl oxide disulphonate (Dowfax 2A-1) and sodium dodecyl sulphate. Optimization of reaction conditions using disodium diphenyl oxide disulphonate (Dowfax 2A-1).
- 5. Characterization of the products synthesized in batch and semi continuous process for tacticity, molecular weights, thermal properties and solution properties through NMR, GPC, TGA-DSC and viscosity studies respectively.
- 6. Characterization of the latexes for their particle size, film forming property and their use in paint formulation.

•

Table 1.1 : Microemulsion Polymerization.	lsion Polymerization.			
MONOMER	SURFACTANT	INITIATOR	General information	REFERENCE
STYRENE				
1. Styrene &	ТТАВ	SdX	Monomer reactivity ratio from C^{13} NMR data,	65
Acrytonittile			Tg of SAN decrese with Increasing mol. fraction of Styrene.	
2. Styrene	ŗ	ı	Effect of water soluble cosurfactants.	55
3. Styrene	·	ï	Comparision of oll-sol. and water-sol. initiation of styrene polymerization.	56
4. Shyrene	CIAC		Microparticles,radius 10-60 nm.	59
5. Styrene	(i)Hexadecyl ttimettryl ammonium bromide	(I) Kbs	Stable for one year,kinetics investigated.	60
	(II)SDS-Butyl Carbttol	(II) AIBN		
ó. Styrene	SDS-Pentanol	(1) KPS (11) AIBN	Particle nucleation and monomer partitioning Modeling o/w Microemulsion polymerization.	38 39

Table 1.1 : Microemulsion Polymerization.

23

-

7. Styrene	SDS-pentanol; NaCl	,	Thermodynamic Model	64
8. Styrene		S	Av. diameter 50-70 nm; Tg for o/w & w/o products were 103°C and 143°C respectively.	છ
9. Styrene	SDS,NaCl, NaSCN, 2-pentanol,5-hexane diol, Sod.Styrene sulfonate.	PhotoInitiation	Photopolymn. of Middle phase Microemuisions	62
10. Styrene-Acrylic Acid	Anionic & Cationic surfactant.	AIBN	Inverse Microemulsion	19
11. Styrene	SDS	kps Aibn	Polym. by Raman spectroscopy	67
12. Styrene	ŗ	K	Polymn.resulting 2-reaction intervals 5 - 10 × 10 ⁶ , particle diameter 20-40 nm.	52
13. Styrene, MMA, vinyl acetate	Nonylphenol with 5,6 or 7 mol. ethylene oxtde + nonyl phenol with 15 or 16 mol. ethylene oxtde unit + SDS/AOT/SDBS	KPS AIBN	37-100 nm diameters with broad distribution.	57

,

24

ι.

14. Styrene & acritic acid	DTAB	AIBN	Anionic inverse Microemulsion polymn.	9 0
15. Styrene & MMA	SDS-pentanol	KPS	Polymn. by in sthu Raman spectroscopy	51
16. Styrene	DTAB	·	20-30 nm particle size	28
17. Styrene	SDS-pentanol	Pulsed, W kasers,AlBN	Oll, Berzene	50
18. Styrene	SDS and nonionic surfactant/pentanol Butyi cellsolve	AIBN KPS	Polymn. In Middle phase Micro - emulsions, Porous, moi.wt. (0.2 - 1.0) x 10 ⁶	48
19. Styrene	·	KPS AIBN	Particle size 20-30 nm, mol.wt. 1.2 x 10 ⁶	34
20. Styrene	,	water-sol. & oil-soluble intitator	Kinetics of Microemutsion; Radical polymetization	54

28. Styrene	SDS-pentanol	g-radiation	In pyrene -	58
29. Styrene	CTAB, Hexanol	AlBN Cs []-ray	Spherical particles	44
ACRYLATES AND METHACRYLATES	CRMATES			
30. Butyl Acrylate	SDS	APS DBP	o/w microemulsion and emulsion polymerization	29
31, Alkyl Meth- acrylates	DTAB DDAB	ų	Phase behaviour and microstructure of polymerisable microemuisions	77
32. MMA and N-Methylol acrylamide	AOI		Microemulsion polymertsation	84
33. MMA and Iso buty/ methocrytate	,		Emulsion and Microemulsion copolymn.	22
34. MMA and Ethylene glycol dimeth- acryfate	{{acrytoloxy} undecy} dimethy/amino} acetate	Protoinitiation	Zwitterionic microemusion polymerization., microporous materia	73

35. MMA	DDAB	ŗ	Bicontinuous microemulsion polymerization. Microporous material with high surface area.	78
36. MMA	TIAB STAC		Cationic microemuision polymerization, stable latexes with traces of PMMA particles.	74
37. MMA and 2-HEMA Ethylene glycol dimethacrylate	S	Dtbenzyl ketone photochemical initiation	Morphology of microporous material was studied.	82
38. Buhyi acryiate	,	APS DBP	Rate of polymn. shows nucleation and termination intervals	85
39. MMA and Styrene	TTAB OTAC	ŗ	The rate of polymn. In microemulsion was slower than In emulsion for MMA.	75
40. Butyl acrytate		APS BPO AISN	Polymn. faster with APS than with BPO or AIBN. The polymn. rate shows two intervals-initiation & termination	86
41. MMA and BA	S	AIBN	Microemutsion and emutation Copolymn; 28	87

		Oda	polymn. rate higher in emulsion.	
42. MMA	DDAB : DTAB (1:3)	AIBN KPS V-50	Particle nucleation duiing Microemulsion polymerization.	F
43. MMA	DIAB	AIBN KPS	Initiation and termination rate Intervals observed. No constant rate interval.	88
44. MMA and Ethylene glycol dImeth- acrylate acrylic acid	SCS	•	Control of microstructure and morphology Bicontinuous microstructure	89
45. MMA	CTAB	SCA	Stable PMMA latexes, emuision and microemulsion polymn. mol.wts. 5.7 x 10 ⁶	70
46. MMA	STAC		fransparent and stable ~1 yr. A constant rate of polymn. for 1st time with low initiator concentration.	76

-

47. n-Butyl meth- acrylate Ethylene	CH ₂ =CH (Me(CH ₂) ₁₁ NMe ₂ [(CH ₂) ₁₁ Me]+ Br-	Photopolymn	Polymn. In microemulston using polymerisable surfactant	8
dimethacrytate camphar,Quinone and CH ₂ = CH COOCH ₂ CH ₂ NMe ₂				
48. Tetrahydrofurfuryl methacylafie	AOT	Na ₂ S ₂ O ₈ / NaHSO ₃	Latex particle size 37-39 nm Tg 67°C	16
49. Tetrahydrofurfuryl methacrylate	AOT	SS SS	Microlatex diameter 25-34 nm polymer mol. wt. ~ 107	61
50. MMA and Styrene	CTAC DTAB	,	Particle size 10-60 nm, polymn. and copolymn. In microemulisions, m-diisopropylbenzene was used.	92
51, Cyclohexyl meth- acrylate, Allyl methacrylate		AIBN	Porous membrane material polymerization in inverse microemulsions	80
52. MMA, Acrylicacid Ethryle glycol dimethacrylate	SDS	,	Porous polymeric structure, polymerization. In Inverse microemulsions.	93

53. BA	Dowfax 2A-1 Acrylamide	APS	Solid content 41 %, particle size 520 Ao, polydispersity 0.124	94
54. Cyclohexylmeth- Stable mlcro- latexes methylene di- methacrylate (cross-linket)	1 .	PhotoInitiation	Solid content 5-10 %, particle size 10-30 nm.	8
55. MMA, Sodium acrylamide stearate	ų	AIBN	Gel effect when % conversion around 36%	83
56. MMA	SDS Acrylic acid	High energy ladiation	Confirm the studies made by Friberg that the entropic effect is not only factor contributing to the destabilization of microemulsion during polymerization. Solubility of polymer is an important factor.	95
57. Me acrylate	SDS, pentanol	KPS, BPO, AIBN	Linear dependence revealed 1/Dp- Vs {SJ/[M] comparision of mol.wt. behavlour by various classical methods of polymerization.	68
58. MMA	SDS, pentanol	KPS, BPO, AIBN	Addition of KPS did not influence phase stability region. 31	69

ACRYLAMIDE 59. Acrylamide	AOT	APS	Percolating	105
		BPO	Inverse phase microemulsion polymn.	
		SC X		
60. Acrylamide	Non-Ionic surfactant		Temp < 100°C	106
	HLB 6-10		Polymer solids > 15 %	
61 . Acrylamide &		SAA	Tolvene continuous medium, Inverse microemutsion, locus	107
MMA		AIBN	of initiation by APS was waterpool and AIBN was interphase	
			between water micro pool and tolvene macrophase.	
62. Acrytomide.		,	Copolymn. of water and oil soluble monomer in inverse	108
MMA and			microemulsions.	
Stytene	·			
63. Acryande		ABN	Inverse microemulsions,typical `dead end polymerization.	011
MMA and				
Shrene				
64. Acrylamide	·		Microemutsion within near & supercritical continuous phase	109

65. Acrytamide	AOT -	Toluene continuous medium; particle nucleation occurs throughout the polymerization.	201
óó. Acrytamide	Polyettnytene glycol- monoalkyi ether	Polymn. In Inverse microemulsions near and super critical continuôus phase, C ₂ H ₆ and C ₃ H ₈ .	112
67. Acrytamide, MMA & Styrene	- APS BPO AIBN	Inverse microemulsion in Toluene/water	-
68. Acıylamide	, ,	C ₆ H ₅ CH ₃ , C ₇ H ₁₆ & C ₆ H ₆ continuous phase, termination mechanism in acrylamide w/o microemulsion polymn. Non-radical termination in toluene, Biradical in Benzene.	8
69. Acrylamide	AOT AIBN	Kinetic analysis	98
70. Acıylamide (A) -MADQUAT (B)		Reactivity ratio calculated;	114
71. Acıylamidə & Sodium Acıylatə	Ethoxylated Surfactant	solid content < 25% particle diameter 450-700 A° .	103

72. Acryamide	Sorbitan sesquioleate polyoxy ettrylene, Sorbital Hexaoleate, NaoAC, Isopar M.	,	Polyimn. In non-lonic microemulsion isoparaffin oil.	211
73. Acrylamide & Sod. acrylate	Blend of emulsifiers		isoparafinic oil Bicontinuous Cht.	8
74. Acrylamide	Hydrocarbon dispersants	r	3-pentane In benzene and toluene	5113
75. Acrylamide (A) Sodiumacrylate (B)	1	·	Relativity ratio calculated; $r_{A} = 0.95 + 0.15$ $r_{B} = 0.89 + 0.15$	101
76. Acytamide		Benzophenone PhotoIntitation	Benzophenone Decane as continuous phase; w/o inverse microemuision Photoinitiation	115
77. Acrylamide	AOT	AIBN	Toluene/water; <500 A° , polydispersity 1.45	104
78. Àcrylamide	AOI	KPS, AIBN	Clear and highly stable latexes	67
79. Acıylamide	ł	Photoinitiation UV-radiation	< 500 A^0 particle size, mol.wt. $\sim 3.0 \text{x}$] 0^6	96

,

111
-
~
-
ų
υ
2
_
- 64
2
z
-

4

80. Vinyi acetate	Ethoxylated, Nonyl- phenol ethanol.	ARS	The interdependence between the scission rate of APS initiator and polymn. rate of monomer studied.	127
81. Vinyl acetate	,	APS	Polymn. Iate Increased with increasing monomer concn.	128
82. Vinyi acetate	SDS, propanol	APS	The polymn. rate and mol.wt. deceased with Increasing SDS and propanol concentration.	124
83. Vinyi acetate	Propanol, ethoxylated noryl phenol	APS	1st order kinetics with respect to the initiator	126
84. Vinyl acetate	SDS, polyettrylene glycol Nonyl phenyl etther, MeOH, 2-ettryl Hexanol, 1 % NaCI.	'	Phase behavious of vinyl acetate-water system in the presence of various surfactant and cosurfactant mixtures studied.	125
85. Vinyl acetate	SDS-propanol	,	Polymn. rate slower than regular emulsions. Structure and polymerization studied using viscometry and conductometry.	123

بد

MISCELLANEOUS

86. Aniline		Conducting polyaniline, 10-35 nm diameter	129
85. Na-2 acrylamide-	Radical	Free radical copolymn. high mol.wt. and high charge	130
2-Me(propane	polymerization	on ampholytic copolym e rs.	
sulfonate) 2-(met-			
haciyoloxy) Et-			
tti-Me-ammonium			
chloride.			

,

............

References

- 1. R. Olby, J. Chem. Educ. 47, 168 (1970).
- 2. W.H. Carothers, Chem. Rev. 3, 353 (1932).
- 3. E. Trommsdorff, H. Kohle and P. Lagally, Makromol. Chem., 1, 169 (1947).
- 4. H. Mark and R. Raff, Trans. Faraday Soc. 32, 1 (1936).
- 5. F.R. Mayo, J. Am. Chem. Soc. 65, 2324 (1943).
- G.M. Burnett, 'Mechanism of polymer reactions', Interscience Publishers Inc., New York, 1954, Chap. 5, pp. 125.
- 7. S. Harold, A. Mickley, S. Micheals and A. L. Moore, J. Polym. Sci., 60, 121 (1962).
- 8. M. Magat, Polymer 3, 449 (1962).
- 9. A. Chapiro, `Radiation Chem. of Polymeric Systems', Interscience, New York. 1962.
- M.S. Rosen, `Surfactants and Interfacial phenomena', p.307 John Wiley New York, 1989.
- 11. K.W. Min and W.H. Ray, J. Macromol. Sci Revs. Macromol. Chem., C11, 117 (1974).
- 12. W.V. Smith and R.H. Ewart, J. Chem. Phys. 16, 592 (1948).
- 13. R.M. Fitch and C.H. Tsal, 'Polymer Colloids I', Plenum, New York 1971.
- 14. W. D. Harkins, J. Chem. Phys. 13, 381 (1945); 14, 47 (1946).
- 15. W.V. Smith , J. Amer. Chem. Soc. 71, 4077 (1949).
- 16. W.D. Harkins, J. Amer. Chem. Soc. 69, 1428 (1947).
- 17. J. Ugelstad, M.S. El Aasser and J.W. Vanderhoff, J. Polym. Sci., Polym. Lett. Ed., 11, 503 (1973).
- 18. B. J. Chamberlain, D.H. Napper and R.G. Gilbert, J. Chem. Soc. Faraday Trans. 1, 78, 591 (1982).
- 19. Y.T. Choi, M.S. El Aasser, E.D. Sudol and J.W. Vanderhoff, J. Polym. Sci., Polym. Chem. Ed. 23, 2973 (1985).

- 20. J. Delgado, M.S. El Aasser and J.W. Vanderhoff, J. Polym.Sci., Polym. Chem. Ed. 24, 861 (1986).
- 21. F. K. Hansen and J. Ugelsatd, J. Polym. Sci., Polym. Chem. Ed. 17, 3069 (1979).
- 22. T. P. Hoar and J. H. Schulman, Nature, 152, 102 (1943).
- 23. R. Leung and D.O. Shah, J. Colloid Interface Sci., 120, 320, (1987).
- 24. J. H. Schulman, W. Stoeckenius and L.M. Prince J. Phys. Chem. 63, 1677 (1959).
- 25. D. O. Shah, A. Tamjeedi, J.W. Falco and R.D. Walker Jr., Amer. Inst. Chem. Eng. J., 18, 1116 (1972).
- 26. E. Ruckenstein and J. C. Chi, J. Chem. Soc. Faraday Trans. II, 71, 1690, (1975).
- 27. E. Ruckenstein, Chem. Phys. Lett., 57, 517 (1978).
- 28. V.H. Perez-Luna, J.E. Puig, V.M. Castano, B.E. Rodriguez, A.K. Murthy and E.Kaler, Langmuir 6, 1040 (1990).
- 29. I. Capek and P. Potisk, Eur. Polym. J., 31, 1269 (1995).
- 30. S. Roy and S. Devi, J. Appl. Polym. Sci. (In Press)
- 31. F. Candau in `Polymerization in Organized Media' Chapter 4, Editor C.M. Palaeos, Gndon and Breach Science, Publ. Philadelphia (1992).
- 32. S. S. Atik and J. K. Thomas, J.Amer. Chem. Soc., 104, 5868 (1982).
- P. L. Kuo, N. J. Turro, C.M. Tseng, M.S. El Aasser and J.W. Vanderhoff, Macromolecules 20, 1216, (1987).
- 34. J. S. Guo, M. S. El Aasser and J. W. Vanderhoff, J.Polym. Sci., Polym. Chem. 27, 691, (1989).
- 35. M.T. Carver, E. Hirsch, J.C. Wittmann, R.M. Fitch and F. Candau J. Phys. Chem. 93 4867 (1989)
- 36. F. Candau, Y. S. Leong, G. Pouyet and S. J. Candau, J. Colloid Interface Scl., 101, 167 (1984).
- F. Candau, Y.S. Leong and R.M. Fitch, J. Polym. Sci., Polym. Chem. Ed. 23, 193 (1985).

- J.S. Guo, E.D. Sudol, J.W. Vanderhoff and M.S. El Aasser, J. Polym. Sci., Polym. Chem. Ed. 30, 691 (1992).
- J.S. Guo, E.D. Sudol, J.W. Vanderhoff and M.S. El Aasser, J. Polym. Sci., Polym. Chem. Ed. 30, 703 (1992).
- 40. R. M. Fitch Ed., Polymer Colloids II, Plenum, New York 1980.
- 41. I.J. Piirma Ed., Emulsion Polymerization, Academic Press, 1982.
- F. Candau and R.H. Ottewill Eds., 'An Introduction to Polymer colloids and Scientific methods for the study of polymer colloids and their applications'.
 NATO ASI Series C n° 303 (Kluwer, Dordrecht, Boston, London, 1990), (2 Vol.).
- 43. A. Jaykrishnan and D.O. Shah, J. Polym. Sci., Polym. Lett. Ed. 22, 31 (1984).
- 44. S.S. Atik and J. K. Thomas, J. Amer. Chem. Soc., 103, 4279 (1981).
- 45. H. I. Tang, P. L. Johnson and E. Gulari, Polymer, 25, 1357 (1984).
- 46. P.L. Johnson and E. Gulari, J. Polym. Sci., Polym. Chem. Ed. 22, 3967 (1984).
- F.M. Rabagliati, A.C. Falcon, D.A. Gonzalez, C. Martin, R.E. Anton and J.L.
 Salager, J. disp. Sci. Technol., 7, 245 (1986).
- S. Qutubuddin, E. Haque, W. J. Benton, E. J. Fendler, Am. Symposium Ser.,
 364 (Polym. Assoc. Struct. : Microemulsions and Liquid crystals) 64-83 (1989).
- 49. C.K. Graetzel, M. Jirousek and M. Graetzel, Langmuir, 2, 292 (1986).
- 50. S. Holdcroft and J. E. Guillet, J. Polym. Sci., Polym. Chem. Ed., 28, 1823 (1990).
- 51. L. Feng and K. Y. S. Ng, Macromolecules, 25, 1048 (1990).
- 52. L. M. Gan, C. H. Chew, I. Lye and T. Imae, Polym. Bull. (Berlin), 25, 193 (1991).
- 53. G. A. Simakova, V. A. Kaminskii, I. A. Gritskova and A. N. Pravednikov, Dokl. Akad. Nank. USSR, 276, 151 (1964).
- 54. J. S. Guo, M. S. El Aasser and J. W. Vanderhoff, Polym. Mater. Sci. Eng., 57, 938 (1987).
- 55. L. M. Gan, C. H. Chew, I. Lye, L. Ma and G. Li, Polymer, 34, 3960 (1993).

- 56. J. E. Puig, J. H. Perez-Luna, M. Perez-Gonzalez, E. R. Macras, B. E. Rodriguez and E. W. Kaler, Colloid. Polym. Sci., 271, 114 (1993).
- 57. C. Larpent and T. F. Tadros, Colloid. Polym. Sci., 269, 1171 (1991).
- 58. P. Lianos, J. Phys. Chem., 86, 1935 (1982).
- 59. M. Antonietti, S. Lohman and W. Bremser, Prog. Colloid. Polym. Sci., 89, 62 (1992).
- 60. L. M. Gan, C.H. Chew and I. Lye, Makromol. Chem., 193, 1249 (1992).
- J. E. Pulg, S. Corona-Gaylan, M. Martinez and G. Saenz, Annu. Tech. Conf. Soc. Plast. Eng. 1991, p.1145.
- 62. S. Mohan and C. H. Michael, Langmuir, 7, 1378 (1991).
- 63. Y. D. Sheng, G. Xuebin, Shiyou Huagong, 20, 55 (1991).
- 64. J. S. Guo, E. D. Sudol, J. W. Vanderhoff, H. J. Yue and M. S. El Aasser, J. Colloidal Interface Sci., 149, 184 (1992).
- 65. K. C. Lee, L. M. Gan, C. H. Chew and S. C. Ng, Polymer, 36, 3719 (1995).
- J. E. Puig, S. Corona-Gavlan, M. Martinez and G. Saenz, Annual Tech. Conf. Soc. Plast. Eng., 49th 1145 (1991).
- 67. L. Feng and K. Y. S. Ng, Colloid Surf., 53, 349 (1991).
- 68. T. Bone and J. O. Stoffer, J. Polym. Sci., Polym Chem. Ed., 18, 2641 (1980).
- 69. T. Bone and J.O. Stoffer, J. Disp. Sci. Technol., 1 37, (1979).
- 70. L. M. Gan, C. H. Chew, S. C. Ng and S. E. Loh, Langmuir, 9, 2799 (1993).
- 71. F. Bleger, A.K. Murthy, P. Fernand and E.W. Kaler, Macromolecules, 27, 2559 (1994).
- S. E. Loh, L. M. Gan, C. H. Chew and S. C. Ng, J Macromol. Sci. Pure Appl. Chem., 32, 1681 (1995).
- 73. L. M. Gan, T. O. Li, C. H. Chew, W. K. Teo and L. H. Gan, Langmuir, 11, 3316 (1995).
- L. M. Gan, K. C. Lee, C. H. Chew, E. S. Tok and S. C. Ng, J. Polym. Sci., Polym. Chem. Ed., 33, 1161 (1995).
- 75. L. M. Gan, K. C. Lee, C. H. Chew and S. C. Ng, Langmuir, 11, 449 (1995).
- 76. L. M. Gan, C. H. Chew, K. C. Lee and S. C. Ng, Polymer, 34, 364 (1993).
- 77. K. M. Lusvardi, K. V. Schubert and E. W. Kaler, Langmuir, 11, 4728 (1995).

- 78. J. H. Burban, H. Mengtao and E. L. Cussler, Al Ch. E. J., 41, 907 (1995).
- 79. A. P. Full, J. E. Puig, L. U. Gron, E. W. Kaler, J. R. Minter, T. H. Mourey and J. Texter, Macromolecules, 25, 5157 (1992).
- 80. B. Gupta and H. F. Eicke, Polym. Sci. [Symp. Proc. Polym. '91], 2, 681-4 Ed.
 S. Sivaram; Tata McGraw Hill, New Delhi, India (1991).
- 81. C. Schauber and G. Riess, Makromol. Chem., 190, 725 (1989).
- 82. T. H. Cheing, L. M. Gan, C. H. Chew and S. C. Ng, Polymer, 36, 1941 (1995).
- 83. L.M. Gan, C.H. Chew and S.E. Friberg, J. Macromol. Sci. Chem., 19 739 (1983).
- 84. E. R. Macias, L. A. Rodriguez-Guadalarrama, B. A. Cieneros, A. Castaneda,
 E. Mendizabal and J. E. Puig, Colloids Surf. A., 103, 119 (1995).
- 85. I. Capek and P. Potisk, Macromol. Chem. Phys., 196, 723 (1995).
- 86. P. Potisk and I. Capek, Angew. Makromol. Chem., 222, 125 (1994).
- 87. S. Roy and S. Devi, Polymer Science, 1, 152-6 Ed. I. S. Bhardwaj, Allied Publ., New Delhi, India (1994).
- I. A. Rodriguez-Guadarrama, E. Mendizabal, J. E. Puig and E. W. Kaler, J. Appl. Polym. Sci., 48, 775 (1993).
- 89. W. Raj, R. Palani, S. Mohan and C. H. Micheal, J. Appl. Polym. Sci., 47, 499 (1993).
- 90. A. Price, Eur. Pat. Appl. EP 531005, [CA 119, 182033u (1993)]
- 91. J. Texter, L. E. Oppenheimer and J. R. Minter, Polym. Bull. (Berlin), 27, 487 (1992).
- M. Antonietti, W. Bremser, D. Mueschemborn, C. Rosennauer, B. Schupp B. and M. Schmidt, Makromolecules, 24, 6636 (1991).
- 93. W. Raj, R. Palani, S. Mohan and H. M. Cheung, Langmuir, 7, 2586 (1991).
- 94. P.K. Shah, A. F. Blam and P. Y. C. Yang, Eur. Pat. Appl. EP 391343, 1980, [CA 114, 83187n (1991)].
- 95. L. M. Gan and C.H. Chew, J. Disp. Sci. Technol., 4, 291 (1983).
- 96. Y. S. Leong and F. Candau, J. Phys. Chem., 86, 2269 (1982).

- 97. F. Candau, Y.S. Leong and R.M. Fitch, J. Polym. Sci., Polym. Chem. Ed. 23, 193 (1985).
- 98. M.T. Canver, U. Dreyer, R. Knoesel, F. Candau and R.M. Fitch, J. Polym. Sci., Polym. Chem. Ed. 27, 2161 (1989).
- 99. M. T. Cariver, F. Candau and R.M. Fitch, J. Polym. Sci., Polym. Chem. Ed. 27, 2179 (1989).
- 100. F. Candau, Z. Zekhnini and J.P. Durand, J. Colloid Interface Sci., 114, 394 (1986).
- 101. F. Candau, Z. Zekhnini and F. Heatley, Macromolecules, 19, 1895 (1986).
- 102. F. Candau, Mater. Res. Soc. Symp. Proc., 177 (Makromol. Liq.), 261 (1990).
- 103. F. Candau, Z. Zekhnini and J. Durand, Prog. Colloid Polym. Sci., 73 (New Trends Colloid Sci.), 33 (1987):
- 104. F. Candau, Y. S. Leong, G. Ponyet and S. J. Candau, Proc. Int. Sci. Phys. `Enrico Fermi', 90 (Phys. Amphiphiles), 830 (1985).
- 105. J. Barton, Polym. Int., 30, 151 (1993).
- 106. H. S. XI, Eur. Pat. Appl. 529206 03 March 1993, US Pat. 752810 30 Aug. 1991, [CA 119, 204116c (1993)].
- 107. V. Viera, Z. Houeskova, J. Barton and V. Juranikova, Makromol. Chem., 193 ,627 (1992).
- 108. V. Vaskova, V. Juranikova and J. Barton, Makromol. Chem., 192, 1339 (1991).
- 109. E. J. Beckman and R. D. Smith, J. Supercrit. Fluids, 3, 205 (1990).
- 110. V. Vaskova, V. Juranikova and J. Barton, Makromol. Chem, 192, 989 (1991).
- 111. V. Vaskova, V. Juranikova and J. Barton, Makromol. Chem., Makromol. Symp. (Pub. 1990), 31 (Radical Polymn. Heterog. Syst.), 201 (1989).
- 112. E. J. Beckman and R. D. Smith, J. Phys. Chem., 94, 345 (1990).
- 113. L. K. Altumina, V. A. Kushinov and O. A. Tipikina, Otkryta Izobret, 22 118, (1986), USSR SU 1237673, [CA 105, 134531u (1986)].
- 114. J. J. Kozakeiwicz and D.W. Lipp, U.S. Patent 2859378 (1988), [CA 113, 212851e (1990)].
- 115. J.P. Fouassier, D.J. Lougnot and I. Zuchowicz, Eur. Polym. J., 22, 933 (1986).

- 116. C. Holtzcherer and F. Candau, Colloids Surf. 29, 411 (1988).
- 117. C. Holtzcherer, J. P. Durand and F. Candau, Colloid Polym. Sci., 265, 1067 (1987).
- 118. C. Holtzcherer, J.C. Wittmann, D. Guillon and F. Candau, Polymer, 31, 1978 (1990).
- 119. J.M. Corpart, J. Selb and F. Candau, Makromol. Chem. Macromol Symp. (Huthig Wepf Verlag, Basel, Heidelberg, New York 1992) 53, 253.
- 120. F. Candau, Y.S. Leong, N. Kohler and F.Dawans, French Patent (to CNRS-IFP) 2254395 (1985).
- 121. F. Candau and P. Buchert, Fr. Appl. (to Norsolor) 87/8925 (1987) [CA 110 174485 s (1989)].
- 122. F. Candau, P. Buchert and M. Esch, French Patent (to Norsolor-Orkem) 88/17306 (1988) [CA 113 177951 p (1990)].
- 123. D. Donescu, D. Anghel, M. Balcan and K. Gosa, Material Plast. (Bucharest Rom.), 25, 125 (1988).
- 124. D. Donescu, D. Anghel, K. Gosa and M. Balcan, Angew Makromol. Chem., 188, 1 (1991).
- 125. D. F. Anghel, M. Balcan and D. Donescu, Progr. Colloid. Polym. Sci., 77 (Dispersed Syst.), 127 (1988).
- 126. D. Donescu, D. Anghel, K. Gosa and M. Balcan, Angew Makromol. Chem., 175, 1 (1990).
- 127. D. Donescu, L. Fusulan, D. F. Anghel and M. Balcan, Rev. Roum. Chim., 37, 939 (1992).
- 128. D. Donescu, L. Fusulan, D. Anghel, B. F. Florin, M. Balcan and F. Chirateu, Mater. Plast. (Bucharest), 28, 5 (1991).
- 129. L. M. Gan, C. H. Chew, H. S. O. Chan and L. Ma, Polymer Bull. (Berlin), 31, 347 (1993).
- 130. J. M. Corpart, J. Selb and F. Candau, Polymer, 34, 3873 (1993).